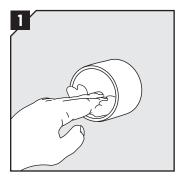


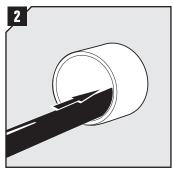


Installation Instructions Roxtec Plastic Pipe Seal RS PPS/S

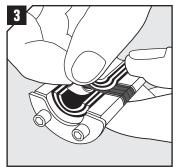
Installation



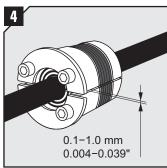
Remove any dirt in the sleeve.




Pull the plastic pipe through.




Adapt the seal to the pipe by peeling off layers from the halves until you reach the gap seen in pic.4. The halves may not differ by more than one layer.



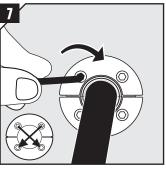
Try to achieve a 0.1-1.0 mm gap between the two halves when held against the pipe.



Lubricate thoroughly on the inside and sparsely on the outside of the rubber surfaces of the seal with Roxtec Lubricant. No need to apply lubricant to the grey intumescent material.



Insert the halves, one by one, into the sleeve.




Tighten the screws crosswise. This will compress and seal the RS PPS/S. See table for approx. torque. See fig. 1 and 2 for reference.

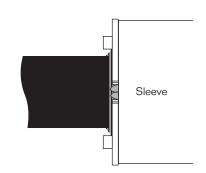
Tightening torque

Size: RS PPS/S	Approx. torque* (Nm)
25 - 31	1
43 - 100	4
125 - 150	7

* The tightening torque depends on several things, e.g cable or pipe size, amount of used lubricant, sleeve size or material in the cable sheath.

Fig. 1 Fig. 2

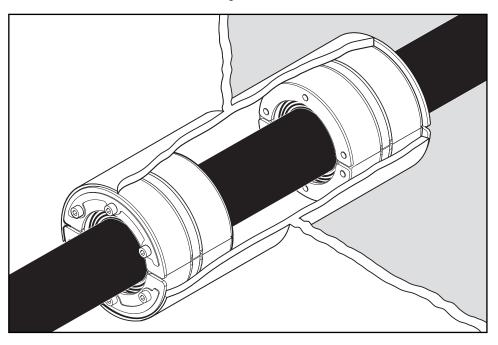




The seal is compressed when rubber expands over the front fittings and the layers bulge outwards.

Sustained water tightness after fire exposure

RS PPS/S Seals mounted back to back in a longer sleeve



Disassembly

Reverse order

Aperture dimensions

Туре:	Aperture Ø (mm)	Clearance depth (mm)
RS 25 PPS/S	25-26	45
RS 31 PPS/S	31-32	45
RS 43 PPS/S	43-45	83
RS 50 PPS/S	50-52	83
RS 68 PPS/S	68-70	83
RS 75 PPS/S	75-77	83
RS 100 PPS/S	100-102	83
RS 125 PPS/S	125-127	83
RS 150 PPS/S	150-152	83

Note

- Wait 24 hours or longer after installation before exposing the pipe to strain or pressure.
- Install pipes straight through the seal.
- Sustained water tightness after fire exposure applications requires a longer sleeve.

DISCLAIMER

"The Roxtec cable entry sealing system ("the Roxtec system") is a modular-based system of sealing products consisting of different components. Each and every one of the components is necessary for the best performance of the Roxtec system. The Roxtec system has been certified to resist a number of different hazards. Any such certification, and the ability of the Roxtec system to resist such hazards, is dependent on all components that are installed as a part of the Roxtec system. Thus, the certification is not valid and does not apply unless all components installed as part of the Roxtec system are manufactured by or under license from Roxtec ("authorized manufacturer"). Roxtec gives no performance guarantee with respect to the Roxtec system, unless (I) all components installed as part of the Roxtec system are manufactured by an uthorized manufacturer and (II) the purchaser is in compliance with (a), and (b), below. (a) During storage, the Roxtec system or part thereof, shall be kept indoors in its original packaging at room temperature.

(b) Installation shall be carried out in accordance with Roxtec installation instructions in effect from time to time.

The product information provided by Roxtec does not release the purchaser of the

Roxtec system, or part thereof, from the obligation to independently determine the suitability of the products for the intended process, installation and/or use. Roxtec gives no guarantee for the Roxtec system or any part thereof and assumes no liability for any loss or damage whatsoever, whether direct, indirect, consequential, loss of profit or otherwise, occurred or caused by the Roxtec systems or installations containing components not manufactured by an authorized manufacturer and/or occurred or caused by the use of the Roxtec system in a manner or for an application other than for which the Roxtec system was designed or intended.

designed or intended.

Roxtee expressly excludes any implied warranties of merchantability and fitness for a particular purpose and all other express or implied representations and warranties provided by statute or common law. User determines suitability of the Roxtee system for intended use and assumes all risk and liability in connection therewith. In no event shall Roxtee be liable for indirect, consequential, punitive, special, exemplary or incidental damages or losses."



Roxtec International AB
Box 540, 371 23 Karlskrona, SWEDEN
PHONE +46 455 36 67 00, FAX +46 455 820 12
EMAIL info@roxtec.com, www.roxtec.com